


MONTHLY MEMBERSHIP PROGRESS REPORT

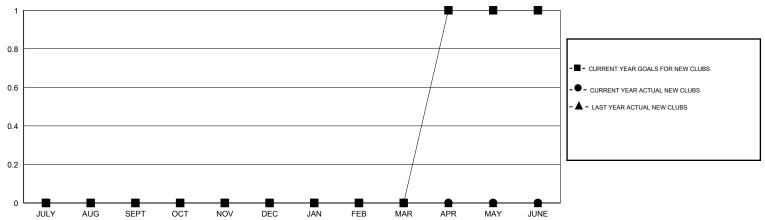
District 13 A

Results as of: 8/31/2014

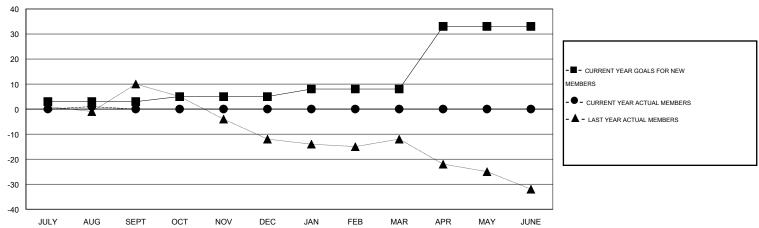


		Clubs					Members		
	RESUI	LTS FOR 2014-2015			RESULTS FOR 2014-2015				
QUARTER	NEW CLUB GOAL	ACTUAL NEW CLUBS	ACTUAL DROPPED CLUBS	ACTUAL NET GAIN/ LOSS	QUARTER	NEW MEMBER GOAL	ACTUAL TOTAL MEMBERS ADDED	ACTUAL DROPPED MEMBERS	ACTUAL NET GAIN/ LOSS
JULY/AUG/SEPT	0	0	0	0	JULY/AUG/SEPT	3	12	11 0	1
OCT/NOV/DEC JAN/FEB/MAR	0	0	0	0 0	OCT/NOV/DEC JAN/FEB/MAR	3	0	0	0
APR/MAY/JUNE	1	0	0	0	APR/MAY/JUNE	25	0	0	0

GOALS AND ACTUAL NEW CLUBS CUMULATIVE



GOALS AND ACTUAL MEMBERS CUMULATIVE



DROPPED CLUBS: 0		8 CLUBS OF 42 ADDED 1 OR MORE NEW MEMBERS	GENDER DISTRIBUTION MALE 1,005 (81.31%) FEMALE 231 (18.69%)		
DROPPED MEMBERS			FEMALE	231 (10.0370)	
DECEASED	0	CLICK HERE FOR HEALTH	FAMILY UNIT MEMBERS		207
OLUB CANCELLED 0 11		ASSESSMENT DATA	HEAD OF HOUSEHOLD		101
TOTAL	11		NON-HEAD OF HOUSEHOL	.D	106